
English: Phonics i_e (nice smile) and o_e (phone home) Activity 1: Write the correct word for the pictures. Remember the daily phonics lesson. The links are on our class page. 😇

What are the i_e words?

What are the o_e words?

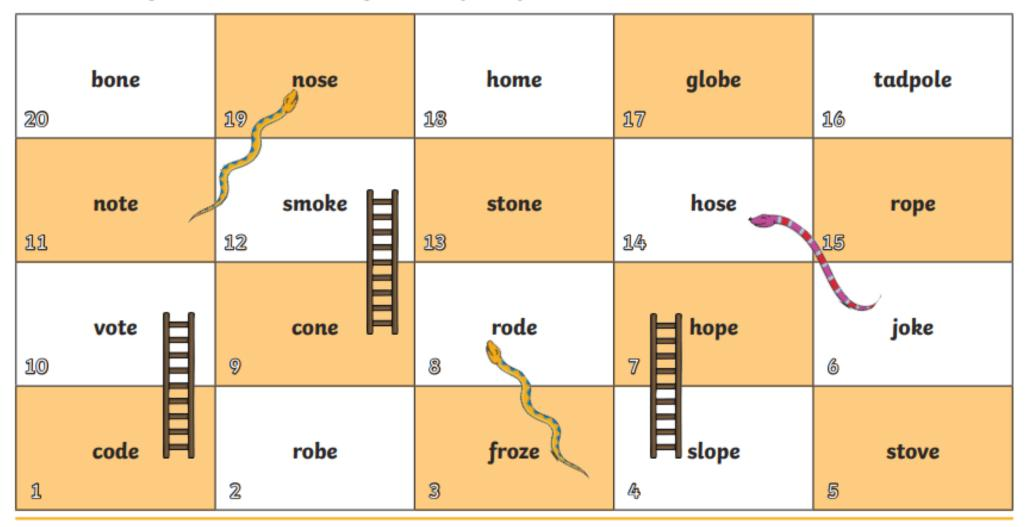


English: Phonics i_e (nice smile) and o_e (phone home)

daily phonics lesson. The links are on our class page. 😇

Activity 2: Using the i_e and o_e words from the pictures or your own i_e and o_e words, create 6 sentences. Remember to extend your writing and use lots of adjectives and the word 'and' to connect your ideas together.


Roll the dice and move your counter along that number of spaces. Read the 'o-e' word that is on the square you land on. If your group agrees that you read it correctly, you can stay on that square. If not, you need to move back to where you last were. Whoever gets to the finish first, wins!



Answers:

What are the i_e words?

What are the o_e words?



English: Phonics i_e (nice smile) and o_e (phone home)